

APHIS eFile

Guidance for Using the Veterinary Services Permitting Assistant (VSPA)

December 2024

WELCOME!

The VS Permitting Assistant (VSPA) provides guidance on APHIS Veterinary Services (VS) requirements for international import, international transit, and domestic interstate movement of VS-regulated commodities. You must complete the Permitting Assistant to learn the admissibility requirements for your commodity(ies). You will only need to complete an application if a permit is required.

If applying for a multi-ingredient animal product, make sure to add all of your materials to your product ingredient list. Examples of multi-ingredient animal products include nutraceuticals, food products, pet food, diagnostic test kits, fertilizers.

For more APHIS eFile VSPA support materials:

Check out our "How to" playlist on the APHIS YouTube Channel Review this and other User Guides online on the APHIS eFile Training Page

I AM AN APPLICANT



 \rightarrow

Sign into APHIS eFile Page 4




Create your request with the VS Permitting Assistant (VSPA) Page 5



Proceed to Application(s) from VSPA Page 16



Appendix Page 17



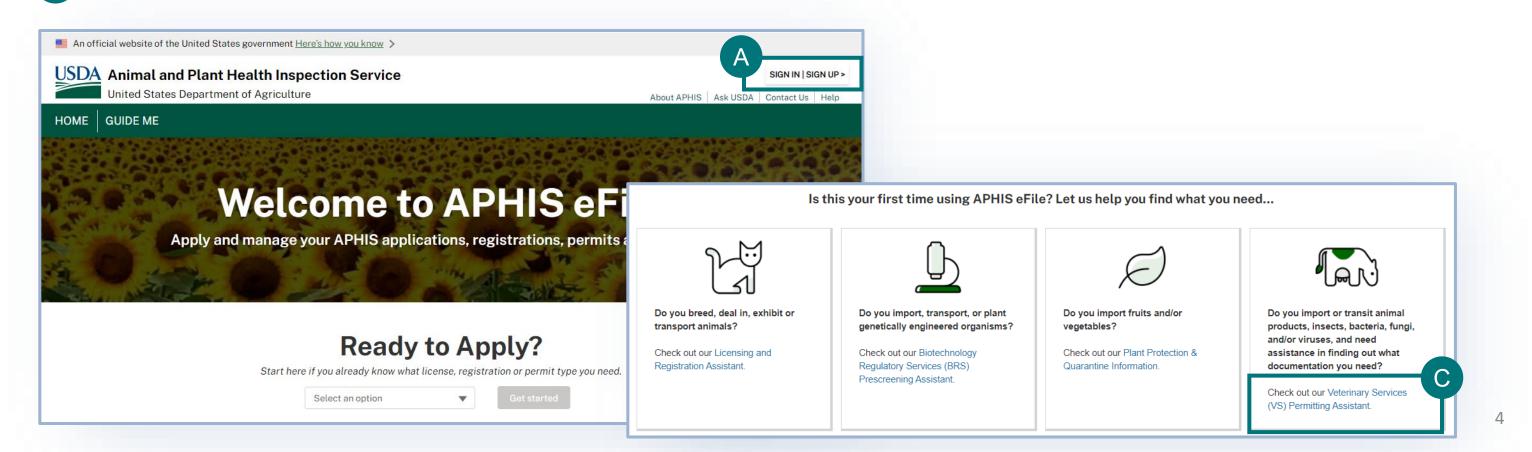
Sign in to eFile

A Navigate to https://efile.aphis.usda.gov/s/ . Login is OPTIONAL. If your VSPA search results that you need to submit a permit application, you will need to login in order to complete the application.

To log in: click Sign In/Sign Up

- If you do not have login credentials, select Create an Account and follow the steps; for help, visit this site: https://login.gov/help. You must have valid login credentials to apply in APHIS eFile.
 - Login Credentials are issued to an **individual** and are **not** to be shared with others. •

Scroll to the Find What You Need section and select the Veterinary Services Permitting Assistant link. В



e the Permitting Assistant	to begin t	he application process.		Note: Repe
alact the tab accorded with	the type	of motorial vou are coarabir	a for	VSPA for all
elect the tab associated with		-	ig ior.	you wish to
nter the material details into	o the appro	opriate search fields.		organize the
elect the Search button.				applications
		nypenin	ks to view full	Select the '
Live animals such as livestock (including	g horses), germ	plasm (semen, ova, embryce lists of y Commodity	our options	geggs, a to reveal to
	g horses), germ			g eggs, a to reveal to
Movement Type		Commodity (Purp	g eggs, a to reveal to
Movement Type Import		Commodity () Alpaca (Vicugna pacos)	Purp	g eggs, a to reveal to



eat steps 1-2-3 on the regulated commodities move. The VSPA will em into the appropriate "i" icons ool tips В T Search

Using the VSPA for Animal Products:

- Animal products are materials/products containing, derived from, or exposed to animal material (excluding organisms and vectors), hay/straw for animal feed or bedding, and used agricultural or meat equipment.
- Use the VSPA to Itemize your permit request by choosing the appropriate *animal-origin* materials/ingredients in your commodity(ies).
- There are two ways to itemize your request:
 - A as "single materials" This is the case when the animal materials are being imported individually. The imported commodity has animal materials which are not mixed species/origins. For example, if you are importing bulk dried egg, bulk single-species fat, canned/bottled milk, tissue/blood samples from individual animals. Repeat the steps 1-2-3 to add each animal material from each animal and country to your request.
 - OR

as a product/products containing 1 or more animal origin ingredients – The imported commodity consists animal materials are В mixed together in a product). Some examples of such commodities include nutraceuticals, food products, pet food, culture media, diagnostic test kits, and fertilizers. Use the "Create or Edit Product Ingredient List" button to create a named product (you can use a generic name, such as "nutraceutical", "pet food", etc.), and then repeat steps 1-2-3 of the VSPA to add each animal origin ingredient from each animal to your named product. Do not choose ingredient/material names in the VSPA that contain the word "bulk".



SEARCH PAGE

Using the VSPA for Organisms and Vectors:

- Organisms and vectors include all cultures or collections of organisms, or their derivatives, or vectors (such as mosquitoes, ticks, etc.) which are known to cause or disseminate infectious disease among livestock or poultry animals.
 - This includes organisms that may not have been originally isolated from animals, but are known to cause disease among livestock or poultry ٠ (such as all influenza A viruses)
- Repeat the steps 1-2-3 on the VSPA to choose all the organisms and vectors you wish to receive.
- When using the VSPA to understand the import requirements for If you are searching for an Organism and Vector and are unable to find it on the list, select the Not Found on the Organism or Vector List checkbox. This will reveal an "Organism or Vector Name" field where you can freetext enter the name of your Organism or Vector.
 - Please note, if your movement type is interstate, this will not be an option. •

mal Products & Byproducts	Live Animals O	rganisms & Vectors				
organisms, their derivatives, o	r vectors which may	contain or be exposed to livesto	ck, aquatic, and poultry	pathogens.		
lovement Type Category ()			Organism or Vector 🚯			
Import	nport Livestock or Poultry Pa		n 🔻	Other >		
				✓ Not Found on the Organism or Ve See Full List of Organisms & Vectors		
xposed to, Isolated from Animal	ls/Animal Products 🚯	Organism or Vector Name 🏾 🚯		Country of Origin 🚯		
	Ruminant Equine or Porcine		Enter your Organism or Vector's Name			

SEARCH PAGE

7

Using the VSPA for Live Animals:

- Live animals such as livestock (including horses), germplasm (semen, ova, embryos, and cloning tissue), birds, hatching eggs, and aquatic • animals.
 - This includes horses, birds, pigs, cow, etc which may be "pets".
- Complete steps 1-2-3 on the VSPA to choose the live animals you wish to receive. ٠

uding horses), gerr	mplasm (semen, ova, embryos, and clonir	ng tissue), birds,	hatching eggs, and aquatic animals.
	Commodity		Purpose 0
•	Enter your Commodity here	Q	Select the Intended Use of your Commodity
Origin here Q			
	•	Commodity Enter your Commodity here	Enter your Commodity here

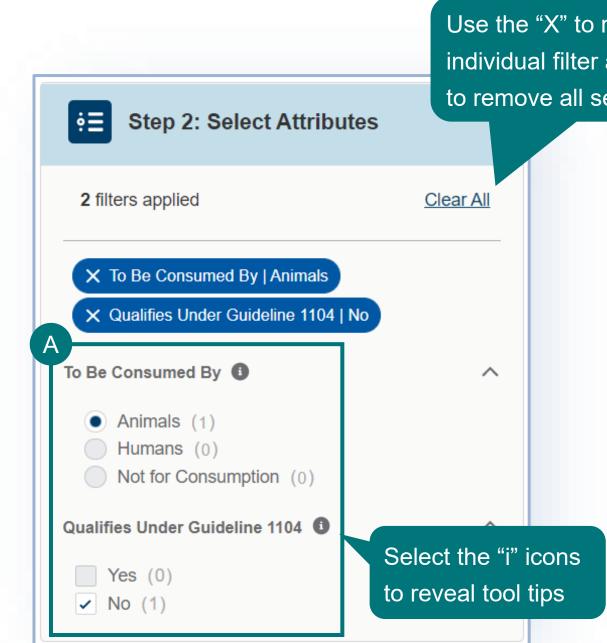
SEARCH PAGE

- Once you have completed step 1 of the VSPA and clicked "search", proceed to step 2 of the VSPA.
- Select the **Attribute Filters** to refine your material search results.

Note: For best results complete ALL attribute filters from top to bottom order until there is only ONE result. Then proceed to step 3 of the VSPA.

Be sure to **click on the "i" icons** to read the full explanation of the filter/question.

Some of the filters are selection-order dependent, meaning that your first selection may limit which filters you may select next.

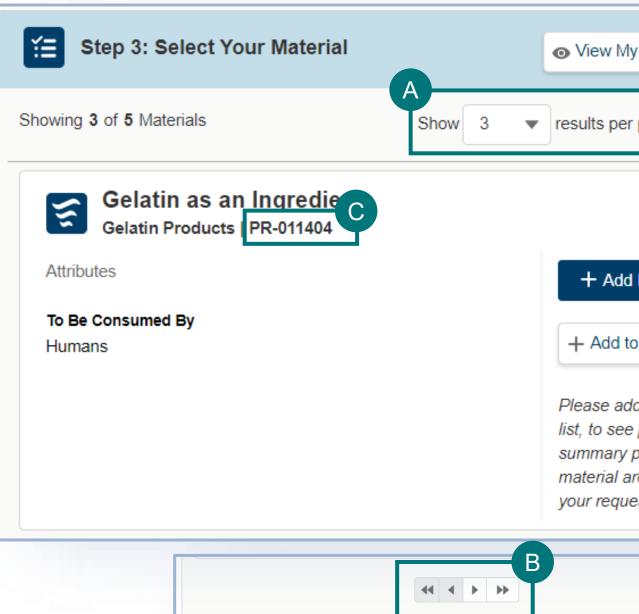


SEARCH PAGE

Use the "X" to remove an individual filter and "Clear All" to remove all selected filters.

Note: You will likely not need to adjust your view of the Result Cards, as you should use all attribute filters until one result remains.

- Use the following tools to adjust your view of the Result Cards.
- A
- Use the drop-down to change the number of Result Cards per page.
- B Use the arrows to **view more pages** of Result Cards.
- Use the drop-down to sort by
 Prescreening Result number (PR #) or
 Outcome.
 - Each Result Card has a unique PR #.
 If you need to communicate with VS about a specific result card, you can use the PR #.



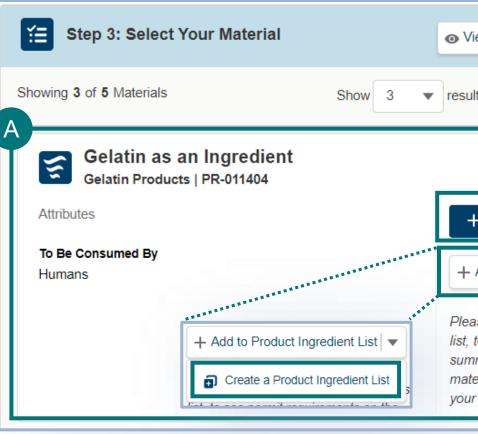


/ly Product Ingredient Lists 🔽 📜
er page Sort by: PR #
d Material
to Product Ingredient List
dd material or to an ingredients
e permit requirements on the
y page. Actual conditions for this
are not determined until added to
uest.

- Review the information on the Result Card.
- Select Add Material/Commodity to add the material/commodity to your application
- For animal products •
 - Click add material if you are importing single materials • (ex: single-species bulk material, tissue samples).

OR

- Select Add to Product Ingredient List to add the • material to your application as an ingredient within a larger product (ex: nutraceuticals, food products, pet food, diagnostic test kits, fertilizers).
- To add a material as an ingredient you will need to ٠ **Create a Product Ingredient List**. By creating the list from this button, you'll automatically add the material to the new list.



Note: If you are importing Animal Products, do NOT select both Add Material and Add to Product Ingredient List. Select only one option.



/iew My Product Ingredient Lists 🔽 🧮
Ilts per page Sort by: PR #
+ Add Material
Add to Product Ingredient List
ase add material or to an ingredients to see permit requirements on the nmary page. Actual conditions for this terial are not determined until added to ir request.

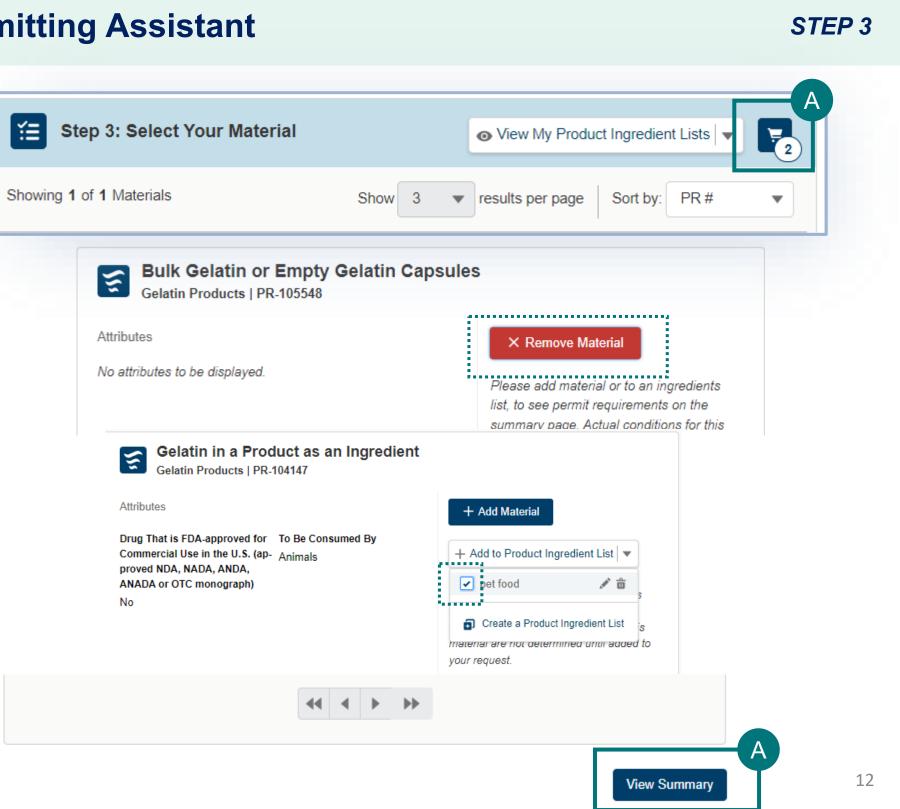
To remove a single material, select the Remove Material button.

To remove an ingredient, uncheck the checkbox associated with the Product Ingredient List.

Note: You must use one of these two options to remove a material. Once you have added a material, refreshing the VSPA will not remove them.

To add additional materials from other animals/countries, edit any of the search fields in step 1 and repeat the steps 1-2-3 in order.

A Once you've added all your materials proceed to your Application Summary by selecting the Shopping Cart icon or the View Summary button.



The VSPA Summary

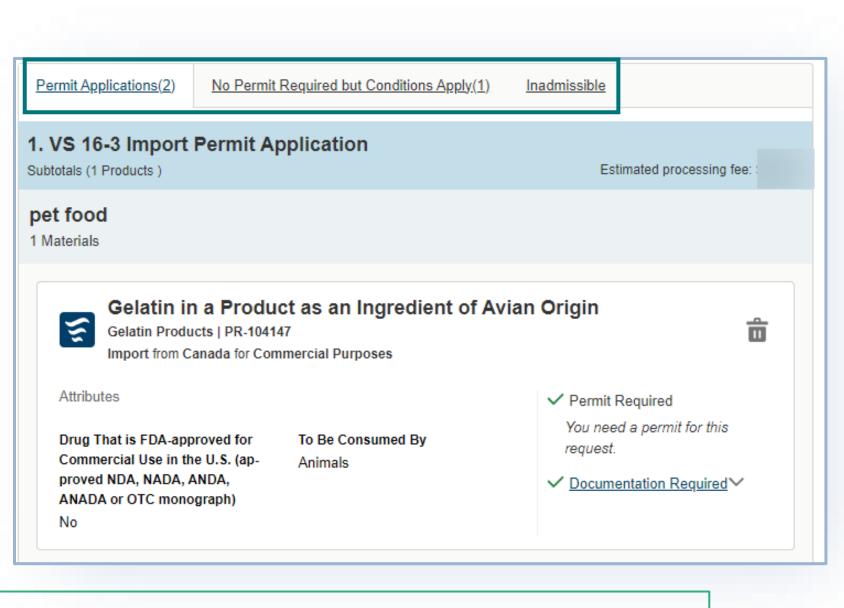
The materials you have added have been sorted into categories. Select each category tab to view the results in that category.

Permit Application – Materials listed in this section require Permit applications. The materials have been sorted onto the appropriate number of applications. The materials you have added have been sorted into categories:

No Permit Required but Conditions Apply –

Materials listed in this section do not require a permit application but may have additional conditions (i.e. a required certificate).

Inadmissible – Materials listed in this section are not allowed for import, transport, or transit.



Note: Make sure you have added all the commodities from all the animals and source countries to your request by repeating steps 1-2-3 of the VSPA.

SUMMARY PAGE

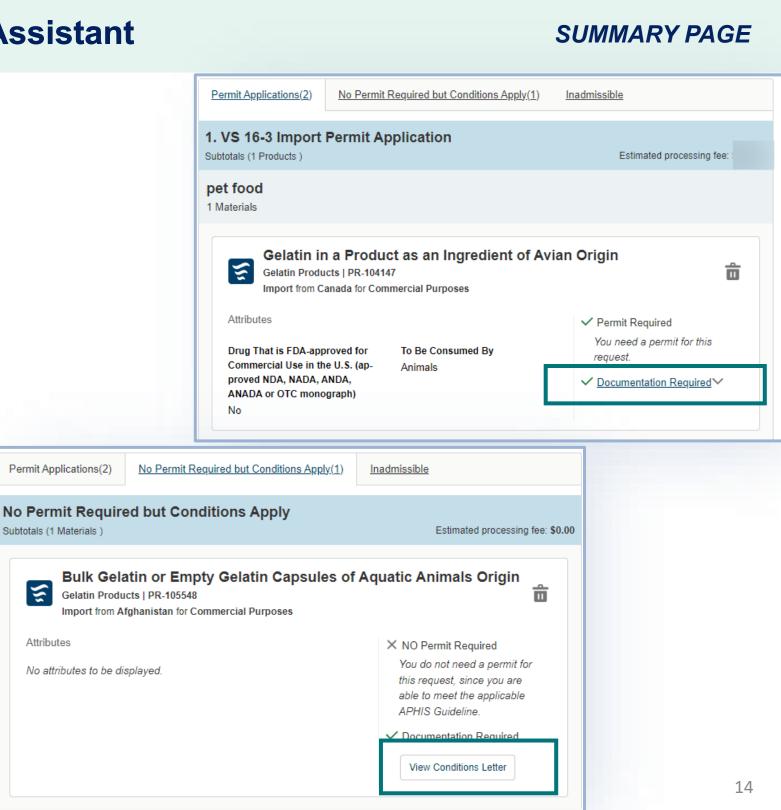
Review the outcome carefully and read the guidance information.

Permit Application (s) - click on "documentation

required" and read the guidance.

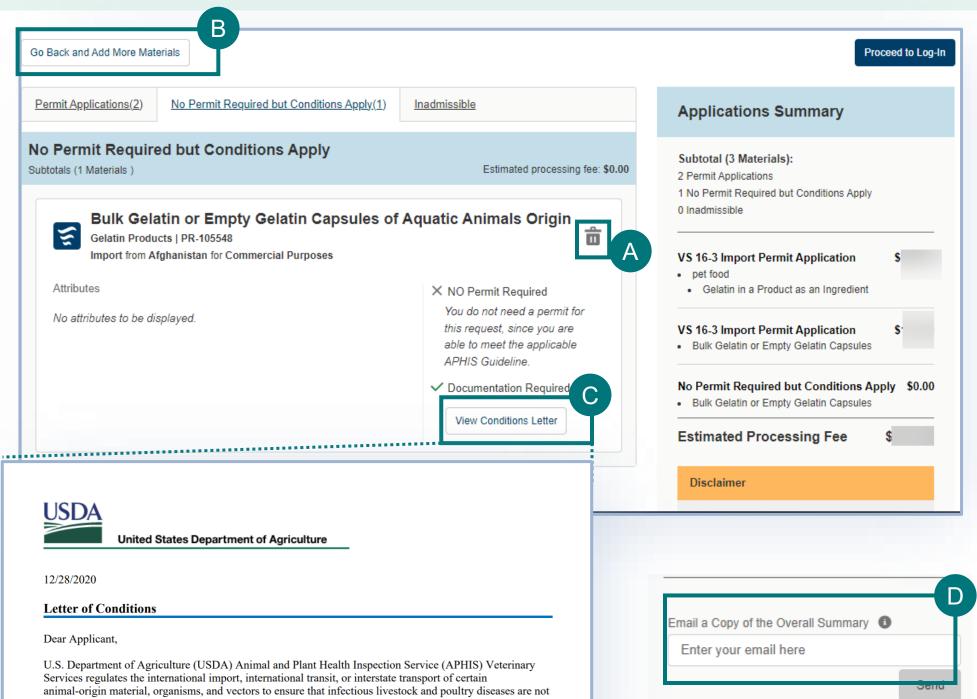
No Permit Required but Conditions

Apply or **Inadmissible** – click on the "view conditions letter" or "view letter of denial" button to read the reason that a permit is not needed or the reason the material is inadmissible.





- To add more materials, select Go Back B and Add More Materials.
- When applicable, download all letters by selecting the View Conditions Letter button associated with each material.
- To send yourself or someone else a copy of this request summary, enter your email into the field and select Send. ***The summary is **NOT a permit** application.



introduced into and/or disseminated within the United States. International movement of such material must be cleared by Department of Homeland Security, Customs and Border Protection (DHS, CBP) Agriculture Specialists/Inspectors at the U.S. port of arrival.


SUMMARY PAGE

Proceed to Application(s) from VSPA

- Once you have reviewed all your results, select the Proceed to Applications button (it may appear as "proceed to log in" if you did not sign in yet) to continue to complete and submit your applications in eFile.
- Only the items from your summary which require the permit application will be transferred to the permit application. ٠
 - If no items require a permit, then you will not be able to log in and apply for a permit.

Go Back and Add More Mat	terials		Proceed to Applications			
Permit Applications(1)	No Permit Required but Conditions Apply(1)	Inadmissible	Applications Summary			
1. VS 16-3 Import Subtotals (1 Materials)	1. VS 16-3 Import Permit Application Subtotals (1 Materials) Estimated processing fee: \$1		Subtotal (2 Materials): 1 Permit Applications	Go Back and Add More Mat	terials	
anti-Hum	anti-Human influenza A virus antibodies		1 No Permit Required but Conditions Apply 0 Inadmissible	Permit Applications(2)	No Permit Required but Conditions Apply(1)	Inadmissible
Livestock or Poultry Pathogen PR-178207 Import from Canada Exposed To: Not Exposed to or Not Isolated from Animals		VS 16-3 Import Permit Application S • anti-Human influenza A virus antibodies	No Permit Required but Conditions Apply Subtotals (1 Materials) Estimated processing fee: \$0.00 Bulk Gelatin or Empty Gelatin Capsules of Aquatic Animals Origin Gelatin Products PR-105548 Import from Afghanistan for Commercial Purposes			
Attributes Vermit Required No attributes to be displayed. Vou need a permit for this request. Vou need a permit for this verguest. Vou need a permit for this verguest.		No Permit Required but Conditions Apply \$0.00 Tissues or Glands				
			Estimated Processing Fee \$	Attributes		× NO Permit Required
				No attributes to be di	isplayed.	You do not need a permit for this request, since you are able to meet the applicable APHIS Guideline.
Note: In the two images shown, you can proceed to the permit						✓ Documentation Required View Conditions Letter
application	n <i>only</i> for the permitt	ted materials. The	e commodities not			
needing a	permit will not be tra	ansferred to a per	mit application.			

SUMMARY PAGE



Estimated Processing Fee

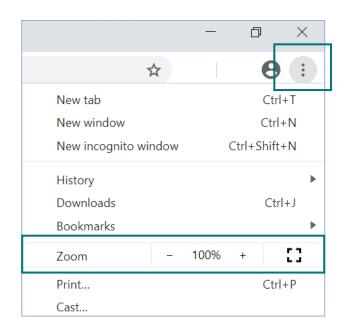
Disclaimer

16

APPENDIX

System Setup

- **Browser** For the best user experience, please use Google Chrome. Other available browsers include Firefox, Safari, and Edge.
- Emails Add aphis.efile@usda.gov to your address book so that any Request Summaries sent from the VSPA do not go to your junk box
- **Zoom** –100%





If you require assistance with your **applications** (such as status requests, help with understanding the VSPA, etc), please contact:

Veterinary Services

(301) 851 3300

Animal Product, Organism & Vector Help: APIE@usda.gov

Live Animals Help:

LAIPermits@usda.gov

If you require **technical assistance**, please contact:

help@usda.gov

Technical support includes account management, errors within the APHIS eFIle system, or problems accessing information such as an issued permit. *DO NOT contact the helpdesk requesting a status on an application.